



#### Art.-Nr: FMW009ML Exit sign Centralised power supply systems Wall mounting, Central power supply (ML), CPS, 20 m, IP65, Zinc die-cast, White

Robust zinc die-cast emergency exit sign luminaire for mounting on the wall and for identifying emergency and escape routes.

The pictogram is fitted on the inside where it is protected by a transparent pane.

Control and monitoring via central power supply system. Planning certainty is provided by tool-free, variable use of the pictograms on site. A set of pictograms corresponding to DIN ISO 7010 (arrow to the right, left, up and down) is supplied as standard.



More information www.rp-group.com/en/item/FMW009ML



#### **TECHNICAL DATA**

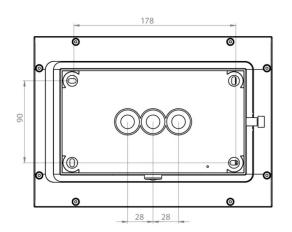
Luminaire type	Exit sign
Mounting	Wall mounting
Recognition distance	20 m
Pictograph	Set
Illuminant	LED
Housing material	Zinc die-cast
Housing color	White
Protection type (IP)	IP65
Impact resistance (IK)	8
Certification	WEEE, CE, D-Sign
Insulation class	1
Supply	Centralised power supply systems
Monitoring	Central power supply (ML)
Bridging time	CPS
Battery	1
Operating mode	single luminaire switching
Input voltageAC	230 V
Input frequency	50 / 60 Hz
Input voltage DC	216 V

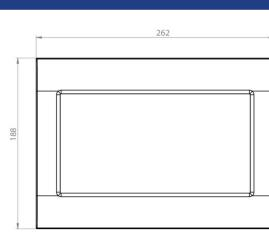


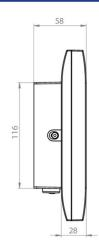


Power max.	3,4 W				
Power maintained	3,4 W				
Power non-maintained	1,1 W				
Ambient temperature maintained mode	-20 °C to 40 °C				
Ambient temperature non-maintained mode	-20 °C to 40 °C				
Depth	58 mm				
Width	262 mm				
Height	188 mm				
Weight	1.96				
Weight incl. packaging	2.06				
Connection cross-section	2.5 mm²				
Switching input	Yes				
Emergency light blocking	No				
Battery connection	No				
Dimming function	Yes				
Customs tariff number	94056180				
EAN	4260581711054				

# TECHNICAL DRAWING













### ACCESSORY LIST

FMWA001 -
FMDA001 -
FMDA002-AZ -
FMFH -
FMDA001-AZ -

FMDA002 -

# RELATED PRODUCTS

ArtNo.	Image	Monitoring	Supply	Color	Investment	Automatic log	Maintenance level	Remote main- tenance	max. luminai- res	Single luminai- re monitoring
FMW009ML- AZ		Central power supply (ML)	Central power supply	RAL 7016	€€€	Yes	low	Yes	1,920 per sys- tem	central
FMW509CC	<b>S &gt;</b>	CoreCompact 24 (CC)	Central power supply	RAL 9003	€€	Yes	low	Yes		central
FMW509CC- AZ		CoreCompact 24 (CC)	Central power supply	RAL 7016	€€	Yes	low	Yes		central

As of: 16.05.2025 - Subject to technical changes and errors.