



Art.-Nr: XGIU019ML

Emergency light Centralised power supply systems Universal, Central power supply (ML), CPS, , IP66, Aluminum die-cast, Glass, Yellow (RAL 1003)

Glass cylinder safety luminaire with explosion protection for gas and dust Ex zones.

Prepared for two cable entries for feed-through wiring. By attaching a pictogram, can also be used as an emergency exit sign luminaire.

By means of mounting adapter for wall/ceiling mounting or suspension by means of eye bolt.

Labelling according to 2014/34/EC (ATEX)

Zone 1 / zone 21 gas and dust

- Ex d IIB T6 Gb / Ex d IIB T6 Gb
- Ex t IIIC T85°C Db

Manufactured in accordance with:

- -EN 60079-0:2018, EN 60079-1:2014, EN 60079-31:2014
- -Certified by INERIS 20ATEX0005X

Control and monitoring via central power supply system.









TECHNICAL DATA

| Luminaire type | Emergency light |
|------------------------|-------------------------------|
| Mounting | Universal |
| Pictograph | No |
| Illuminant | LED |
| Housing material | Aluminum die-cast, Glass |
| Housing color | Yellow (RAL 1003) |
| Protection type (IP) | IP66 |
| Impact resistance (IK) | 7 |
| Certification | WEEE, CE, Explosion-protected |
| Insulation class | 1 |



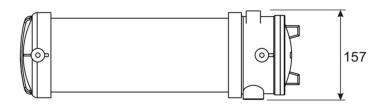


| Supply | Centralised power supply systems |
|---|----------------------------------|
| Monitoring | Central power supply (ML) |
| Bridging time | CPS |
| Battery | / |
| Operating mode | Permanent circuit |
| Input voltageAC | 230 V |
| Input frequency | 50 / 60 Hz |
| Power max. | 20 W |
| Power maintained | 20 W |
| Power non-maintained | 1,5 W |
| Ambient temperature maintained mode | -20 °C to 55 °C |
| Ambient temperature non-maintained mode | -20 °C to 55 °C |
| Depth | 485 mm |
| Width | 157 mm |
| Height | 197 mm |
| Weight | 4.28 |
| Weight incl. packaging | 4.78 |
| Connection cross-section | 2.5 mm² |
| Switching input | No |
| Emergency light blocking | No |
| Battery connection | No |
| Dimming function | No |
| Luminous flux mains | 2100 lm |
| Luminous flux emergency | 2100 lm |
| Customs tariff number | 94051190 |
| EAN | 4260682145406 |

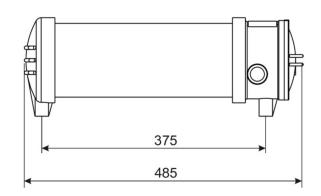


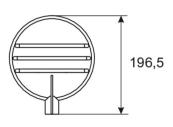


TECHNICAL DRAWING









ACCESSORY LIST

X-KE001 -

X-K0001 -

X-MB001 -

X4N -

As of: 29.04.2025 - Subject to technical changes and errors.